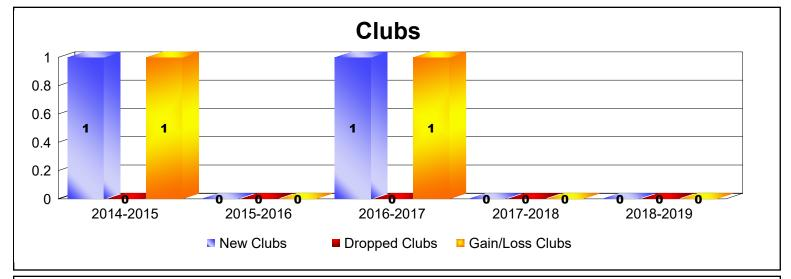
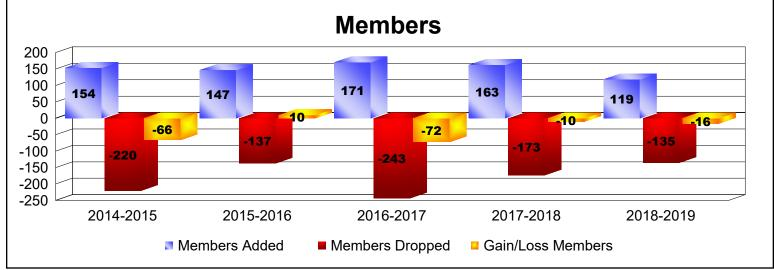
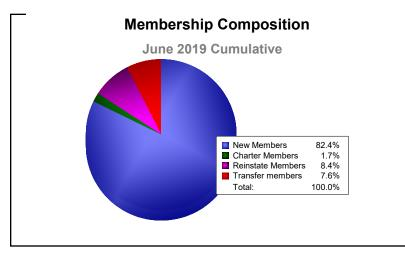
District A 15

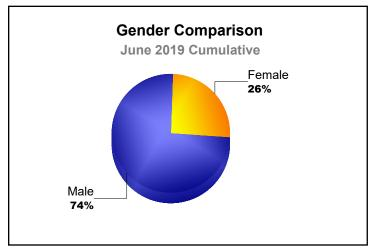
As of June 2019 Cumulative

Year	New Clubs	Dropped Clubs	Gain/ Loss Clubs	New Members	Charter Members	Reinstate Members	Transfer Members	Total Member Added	Total Members Dropped	Gain/ Loss Members
2014-2015	1	0	1	101	33	6	14	154	-220	-66
2015-2016	0	0	0	126	2	11	8	147	-137	10
2016-2017	1	0	1	123	29	8	11	171	-243	-72
2017-2018	0	0	0	145	3	9	6	163	-173	-10
2018-2019	0	0	0	98	2	10	9	119	-135	-16
Average	0	0	0	119	14	9	10	151	-182	-31









MBR0065 Page 1 of 1 10/23/2019 1:29:18PM